

AP-12



Extend a wired LAN to a wireless network

Compact body

The AP-12 is a compact IEEE 802.11b standard wireless Access Point, designed for both business and home users. Measuring only $100(W)\times70(D)\times30.5(H)$ mm and weighing $90g^*$, there is almost no limit to where you can install the AP-12. * $3^{15}/_6\times13/_6\times23/_4$ in; 3.2oz

Three versatile operating modes*

Access Point mode

Allows wireless access to a wired LAN and the Internet for connected clients.

Client mode

Allows use of the AP-12 as a wireless adapter when connected to a mobile PC or network with an Ethernet cable. When using the AP-12 in this mode, the Access Point connected to the wired LAN must also be an AP-12.

Bridge mode

Provides peer-to-peer wireless connection between two or more AP-12s connected to individual networks. Great for connections between floors.

* See the Functions Chart in the back page for available functions in each mode.

Security functions

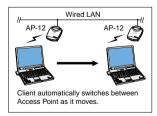
The AP-12 supports the 128/64-bit WEP encryption, MAC address registration and ESS ID. These functions ensure a secure network connection.

Easy to install

The AP-12 has a DHCP client function, which automatically obtains the network configuration from a DHCP server such as the IP address, default gateway and so on. The supplied AP-12 utility software also provides you with a step-by-step tutorial for further ease in installation.

Roaming function

When in Access Point mode, a Roaming function allows full mobility and seamless network access for connected clients anywhere within the area. As the client moves, it automatically switches to the nearest AP-12 to maintain the wireless contact to the network.



And more

- It is possible to name the individual Access Point in the utility software
- Auto rate fallback function (11/5/2/1Mbps)
- RTS (Request To Send)/CTS (Clear To Send) threshold and Fragmentation threshold settings
- Management password function requires password to start up the utility software

Icom Inc.

SPECIFICATIONS

GENERAL

Input Voltage

Current drain

· Operating temperature range Dimensions (projections not included)

Weight (approx.)

 Compatible operating systems for utility software

: 7.5V DC ±5% (Use with supplied AC adapter) : Tx 400 mA typ. Rx 350 mA typ.

: 0°C to +55°C; +32°F to +131°F : 100(W)×30.5(H)×70(D) mm; 315/16(W)×13/16(H)×23/4(D) in

: 90q; 3.2oz

: Microsoft® Windows® Me/XP/98/2000

WIRELESS SECTION · IFFF 802 11b

 Standard Data transfer rate

: Auto (1/2/5.5/11Mbps) : Diversity antenna (Built-in, non-replaceable) Antenna

 Spreading system : Direct sequence spread-spectrum communication system

: DPSK, DQPSK Modulation · Frequency range : 2400-2483.5MHz (Varies depending on version)

 Number of channels : 13 (Varies depending on version)

 Output power : 100mW or less

: 128/64-bit WEP, MAC address registration Security Sensitivity : -76dBm or better (@FER=Less than 8%)

· Communication distance : Indoors approx. 30m (98ft) (at line of sight, 11Mbps) Outdoors approx. 70m (229ft) WIRED SECTION

 LAN Interface : Ethernet plug (type RJ-45)

Based on IEEE802.3 (10 Base-T)

 Data transfer rate : 10Mbps

Supplied Accessories

D Ethernet cable (Patch; 3m) O AC adapter

O CD-ROM (Utility software) O Ethernet cable (Cross-over: 1m)

All stated specifications are subject to change without notice or obligation. Microsoft and Windows are registered trademarks of Microsoft Corporation in the U.S.A. and other countries.

FUNCTIONS CHART

	Access Point Mode	Bridge Mode	Client Mode
Roaming	Yes	Not Possible	No
DHCP client	Yes	Yes	No
WEP key	Yes	Yes	Yes
MAC address security	Yes	Yes	No
ESS ID	Yes	No	Yes

SYSTEM OVERVIEW

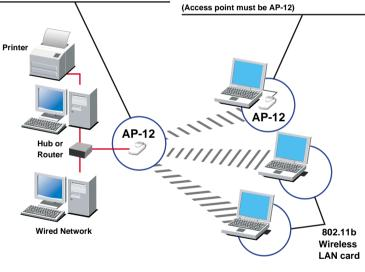
Access Point Mode

Provides wireless access to a local area network and the Internet for connected

clients.

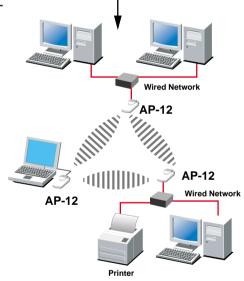
Client Mode

Allows use of the AP-12 as a wireless adapter by connecting to a PC or network with an Ethernet cable.



Bridge Mode

Provides peer to peer wireless connection between two or more local area networks. (Bridge must be between AP-12s)



Icom Inc.

1-1-32, Kamiminami, Hirano-ku, Osaka 547-0003, Japan Phone: 06 6793 5302 Fax: 06 6793 0013

URL: http://www.icom.co.jp/world/index.html

Count on us!

Icom America Inc.

Corporate Headquarters>
2380 116th Avenue N.E., Bellevue, WA 98004, U.S.A.
Phone: (425) 454-8155 Fax: (425) 454-1509 URL: http://www.icomamerica.com
<Customer Service> Phone: (425) 454-7619

Icom Canada

Glenwood Centre #150-6165 Highway 17, Delta, B.C., V4K 588, Canada Phone: (604) 952-4266 Fax: (604) 952-0090 URL: http://www.icomcanada.com

Icom (Australia) Pty. Ltd.

A.B.N. 88 006 092 575
290-294 Albert Street, Brunswick, Victoria, 3056, Australia
Phone: 0.3 9387 0666 Fax: 0.3 9387 0022
URL: http://www.icom.net.au

Icom New Zealand

146A Harris Road, East Tamaki, Auckland, New Zealand Phone: 09 274 4062 Fax: 09 274 4708 URL: http://www.icom.co.nz

Icom (Europe) GmbH

Communication Equipment
Himmelgeister Str. 100, D-40225 Düsseldorf, Germany
Phone: 0211 346047 Fax: 0211 333639
URL: http://www.icomeurope.com

Icom Spain S.L.

Crta. de Gracia a Manresa Km. 14,750 08190 Sant Cugat del Valles Barcelona, SPAIN Phone: (93) 590 26 70 Fax: (93) 589 04 46 URL : http://www.icomspain.com

Icom (UK) Ltd.

Unit 9, Sea St., Herne Bay, Kent, CT6 8LD, U.K. Phone: 01227 741741 Fax: 01227 741742 : http://www.icomuk.co.uk

Icom France S.a

Zac de la Plaine, Rue Brindejonc des Moulinais BP 5804, 31505 Toulouse Cedex, France Phone: 561 36 03 03 Fax: 561 36 03 00 URL: http://www.icom-france.com

Asia Icom Inc.

6F No. 68, Sec. 1 Cheng-Teh Road, Taipei, Taiwan, R.O.C. Phone: (02) 2559 1899 Fax: (02) 2559 1874 URL: http://www.asia-icom.com

Beijing Icom Ltd.

1305, Wanshang Plaza, Shijingshan Road, Beijing, China Phone: (010) 6866 6337 Fax: (010) 6866 3553

ASSURE



Icom Inc. (Japan), is an ISO9001 certification acquired company

Your local distributor/dealer: